




Back Lights

L4040



Product Name	Dimensions
L4040	Widht: 200 mm
	Heigh: 20 mm
	Lenght: 200 m

Number	Statement
1	Connection Hole
2	Lighting Zone
3	Product Cable

E-Mail: info@ludre.com.tr

Contact: +90 216 519 08 54





Back Lights

L4040

1.FEATURES

• Lighting Color: Green

• Lighting Angle: 20°

• Illumination Intensity: 0.96 lm

• Number of Leds: 1600

• Input Voltage: 24 V

• Input Current (15 μs): 3 A

• Input Current (1 second): 1,92 A

• Input Current (1 minute): 1,56 A

• Input Current (continuous): 1,2 A

• Dimensions: 26.4 cm x 7.7 cm x 2,5 cm

• Constant Voltage Usage: Yes

Diffuser Option: Yes

3.APPLICATIONS

- Engine Part Inspections
- Packaging Inspections
- Medical Bottle Inspections
- Food Package Inspections
- Surface Inspections
- Microscopic Camera Applications
- Particle Imaging in Liquid
- Particle Size Measurement
- Particle Counting
- Machine Vision
- Cell Identification
- Flame Length Measurement
- Edge Detection
- Material Strain Measurement (elongation / shortening / degradation)
- Motion Detection
- Product Counting
- Color Concentration Information
- Coordinate Information

2.DESCRIPTIONS

• Backlight lightings include various options suitable for projects with different angles and color options. It is used in all areas where there is a camera and used in the field of artificial image processing. however, it is preferred in machine lighting and used in special machine lighting.

- Particle Identification
- Cell Imaging
- Machine Monitoring
- Image Processing
- Industrial Led Lighting
- Conveyor Line Lighting
- Robot Vision Applications
- Industry 4.0 Applications
- Machine Lighting
- Bar Light
- Dark Field Light
- Panel Lighting
- Dark Effect Lighting
- Dome Light
- Ring Light
- Panel Light
- Back Light
- Dome Type
- Lighting

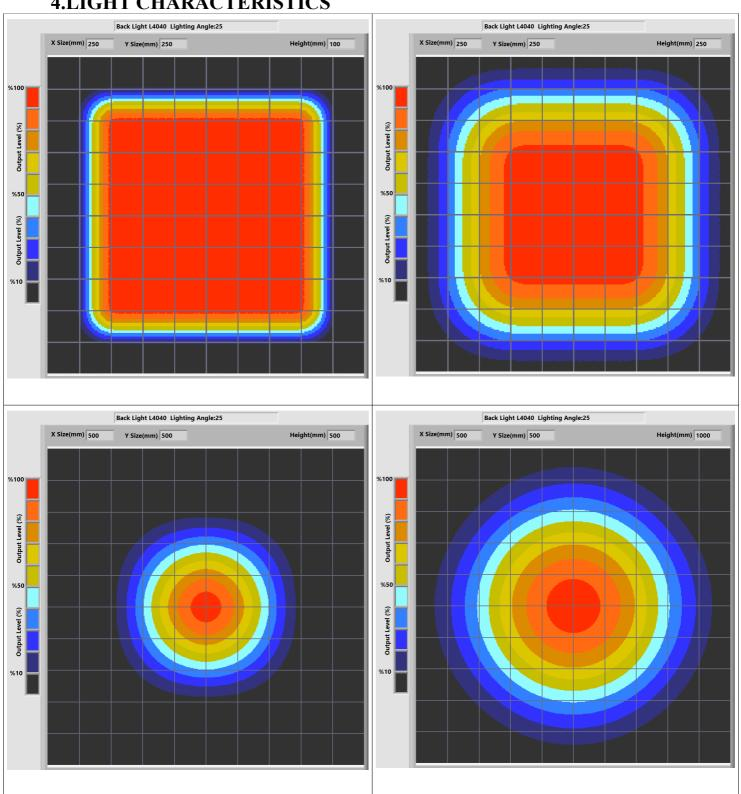




Back Lights

L4040

4.LIGHT CHARACTERISTICS





E-Mail: info@ludre.com.tr Contact: +90 216 519 08 54




Back Lights

L4040

E-Mail: info@ludre.com.tr

Contact: +90 216 519 08 54





Back Lights

L4040

5.PRODUCT USE



Mounting to the machines is possible with the bolt and nut assembly in the areas indicated in the adjacent image. The points to be taken into consideration during this installation are as follows: The electronic parts should not be contacted while assembling the product. In addition, if the product is not installed properly, vibrations that may occur will cause errors during measurement and control.



The product is powered by a 2M long cable fixed on it.

We need to make the 24V DC+ connection from our cable line with a red stripe, and we need to make the GND connection from our single color cable line

When the supplies are connected in reverse, the product will not be damaged, but the product will not work. Cuts, breaks, etc. on the cable. If there is a problem, please contact us before using the product.



E-Mail: info@ludre.com.tr Contact: +90 216 519 08 54