



**Back Light** 

K3864



Product Name	Dimensions
K3864	Widht: 478 mm
	Heigh: 55 mm
	Lenght: 310 mm

	Statement
	Lighting Zone
	Product Cable

E-Mail: info@ludre.com.tr

Contact: +90 216 519 08 54



# XX PRION

## **Prion Industrial Lighting**

### **Back Light**

K3864

#### 1.FEATURES

• Lighting Color: 6000K, Green, Red

• Lighting Angle: 30°, 60°

• Intensity Of Illumination: 6,08 k lm

• Led Number: 2432

Input Voltage: 24 V

• Input Current (15 μs): 7,5 A

• Input Current (1 second): 4,8 A

• Input Current (1 minute): 4 A

• Input Current (continuous): 3A

• Dimensions: 47,8 cm x 31 cm x 5,5 cm

• At Constant Voltage Operation: Have

• Diffusor Option: There Are

#### 3.APPLICATIONS

- Engine Part Inspections
- Packaging Inspections
- Medical Bottle Inspections
- Food Package Inspections
- Surface Inspections
- Microscopic Camera Applications
- Particle Imaging in Liquid
- Particle Size Measurement
- Particle Counting
- Machine Vision
- Cell Identification
- Flame Length Measurement
- Edge Detection
- Material Strain Measurement (elongation / shortening / degradation)
- Motion Detection
- Product Counting
- Color Concentration Information
- Coordinate Information

#### 2.DESCRIPTIONS

 Backlighting is a crucial and widely employed technique in image processing projects, offering various advantages across different applications.

- Particle Identification
- Cell Imaging
- Machine Monitoring
- Image Processing
- Industrial Led Lighting
- Conveyor Line Lighting
- Robot Vision Applications
- Industry 4.0 Applications
- Machine Lighting
- Bar Light
- Dark Field Light
- Panel Lighting
- Dark Effect Lighting
- Dome Light
- Ring Light
- Panel Light
- Back Light
- Dome Type
- Lighting

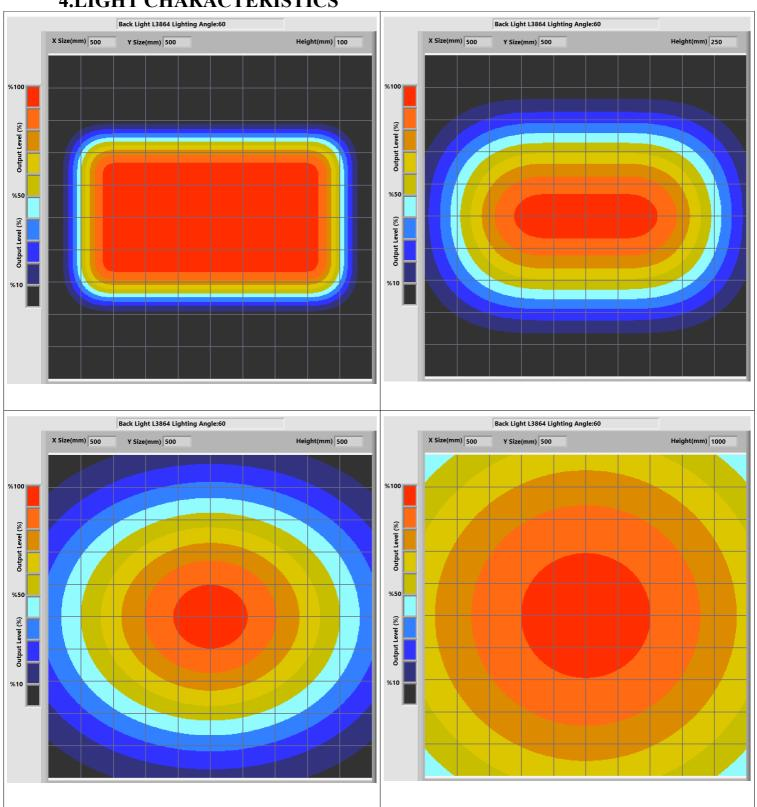




### **Back Light**

K3864

### 4.LIGHT CHARACTERISTICS



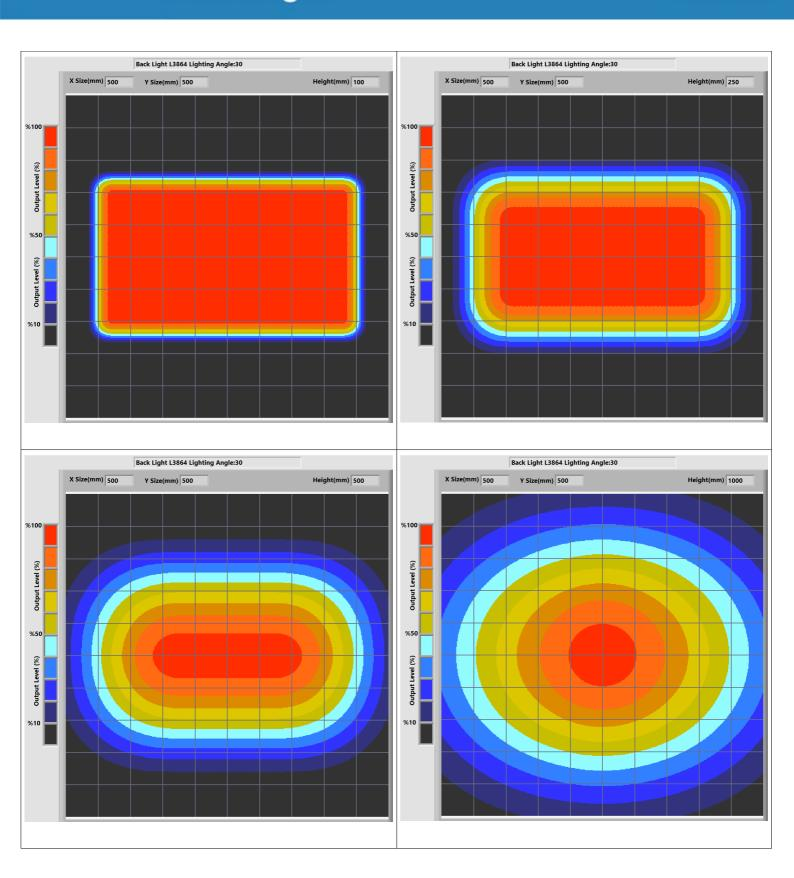


E-Mail: info@ludre.com.tr Contact: +90 216 519 08 54



**Back Light** 

K3864








**Back Light** 

K3864

E-Mail: info@ludre.com.tr

Contact: +90 216 519 08 54





### **Back Light**

K3864

### **5.PRODUCT USE**



Mounting to the machines is possible with the bolt and nut assembly in the areas indicated in the adjacent image.

The points to be taken into consideration during this installation are as follows: The electronic parts should not be contacted while assembling the product.

In addition, if the product is not installed properly, vibrations that may occur will cause errors during measurement and control.



The product is powered by a 2M long cable fixed on it.

We need to make the 24V DC+ connection from our cable line with a red stripe, and we need to make the GND connection from our single color cable line.

When the supplies are connected in reverse, the product will not be damaged, but the product will not work. Cuts, breaks, etc. on the cable. If there is a problem, please contact us before using the product.



E-Mail: info@ludre.com.tr Contact: +90 216 519 08 54



## **Back Light**

K3864

### **6.DIMENSIONS**

K3864

